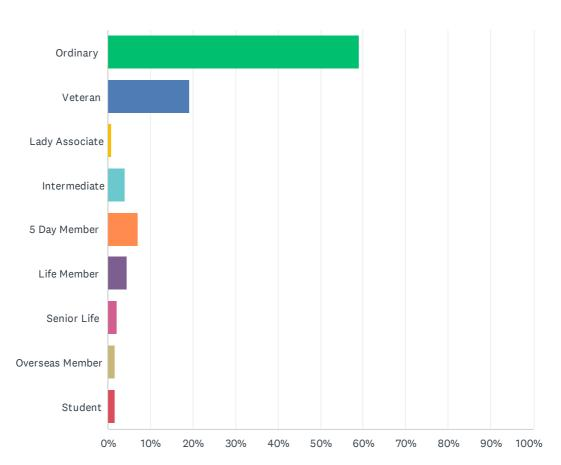
Q1 Your Golf Ireland Number

Answered: 374 Skipped: 0

Q2 Membership Catergory (Please choose your catergory)

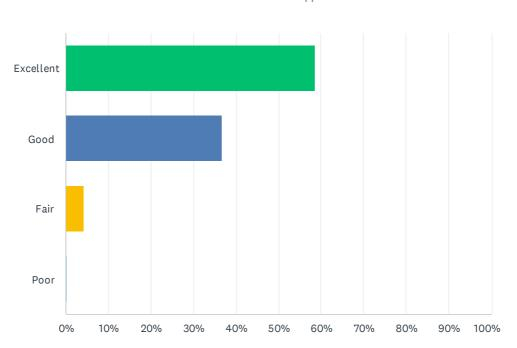




ANSWER CHOICES	RESPONSES	
Ordinary	59.09%	221
Veteran	19.25%	72
Lady Associate	0.80%	3
Intermediate	4.01%	15
5 Day Member	6.95%	26
Life Member	4.55%	17
Senior Life	2.14%	8
Overseas Member	1.60%	6
Student	1.60%	6
TOTAL		374

Q3 Golf Course - Tees

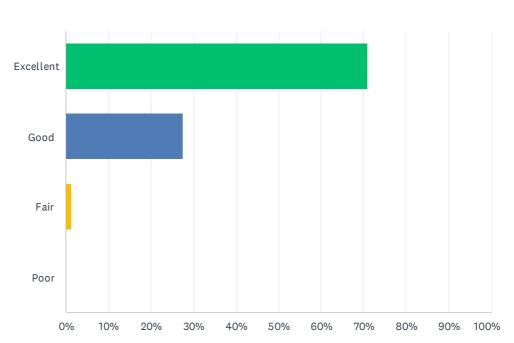




ANSWER CHOICES	RESPONSES	
Excellent	58.70%	216
Good	36.68%	135
Fair	4.35%	16
Poor	0.27%	1
TOTAL		368

Q4 Golf Course - Fairways

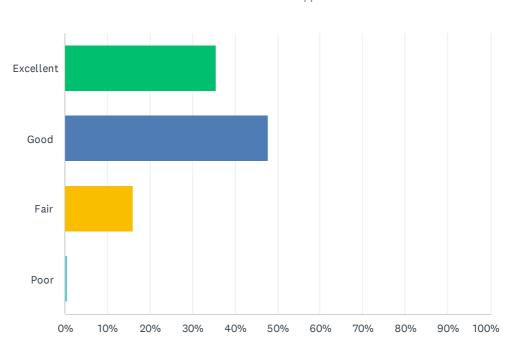
Answered: 370 Skipped: 4



ANSWER CHOICES	RESPONSES	
Excellent	71.08%	263
Good	27.57%	102
Fair	1.35%	5
Poor	0.00%	0
TOTAL		370

Q5 Golf Course - Rough

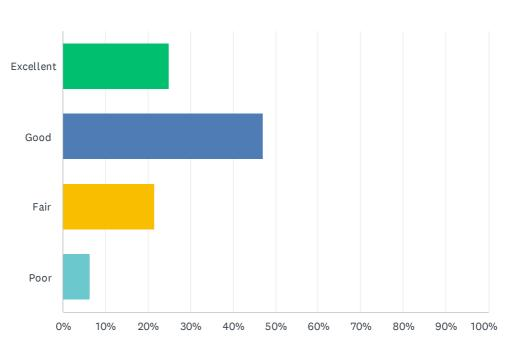




ANSWER CHOICES	RESPONSES	
Excellent	35.60%	131
Good	47.83%	176
Fair	16.03%	59
Poor	0.54%	2
TOTAL		368

Q6 Golf Course - Bunkers

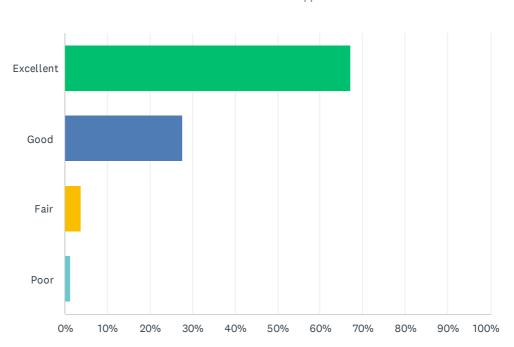
Answered: 370 Skipped: 4



ANSWER CHOICES	RESPONSES
Excellent	24.86% 92
Good	47.03% 174
Fair	21.62% 80
Poor	6.49% 24
TOTAL	370

Q7 Golf Course - Greens





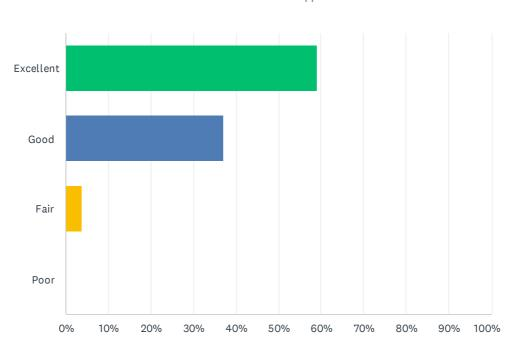
ANSWER CHOICES	RESPONSES	
Excellent	67.21%	248
Good	27.64%	102
Fair	3.79%	14
Poor	1.36%	5
TOTAL		369

Q8 Please add any comments re Course in box

Answered: 139 Skipped: 235

Q9 Pro Shop - Helpfulness

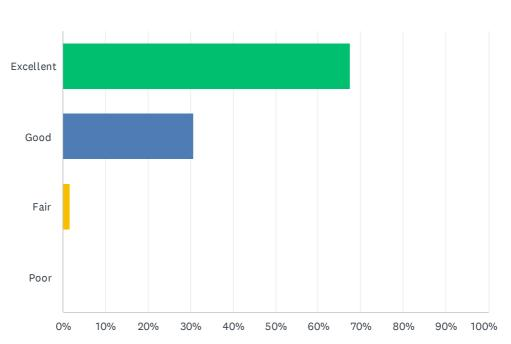




ANSWER CHOICES	RESPONSES	
Excellent	59.02% 21	16
Good	37.16% 13	36
Fair	3.83%	L4
Poor	0.00%	0
TOTAL	36	6

Q10 Pro Shop - Politeness

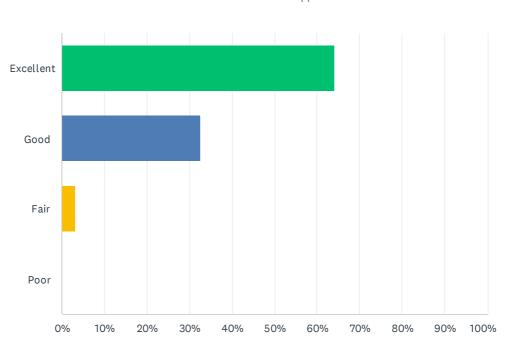
Answered: 365 Skipped: 9



ANSWER CHOICES	RESPONSES	
Excellent	67.67%	247
Good	30.68%	112
Fair	1.64%	6
Poor	0.00%	0
TOTAL		365

Q11 Pro Shop - Professionalism

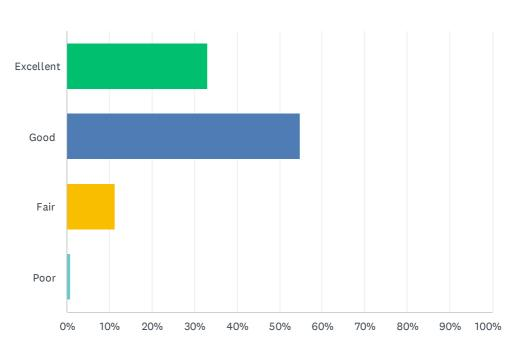




ANSWER CHOICES	RESPONSES	
Excellent	64.11%	234
Good	32.60%	119
Fair	3.29%	12
Poor	0.00%	0
TOTAL	;	365

Q12 Pro Shop - Stock

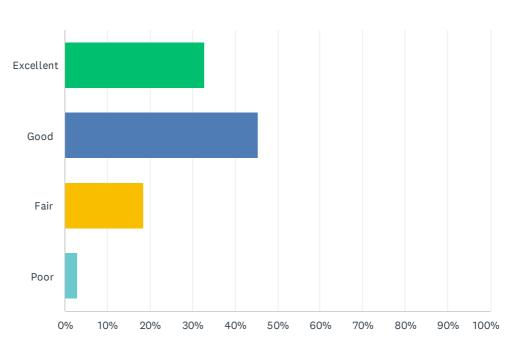
Answered: 362 Skipped: 12



ANSWER CHOICES	RESPONSES	
Excellent	33.15%	120
Good	54.70%	198
Fair	11.33%	41
Poor	0.83%	3
TOTAL		362

Q13 Pro Shop - Members Pricing





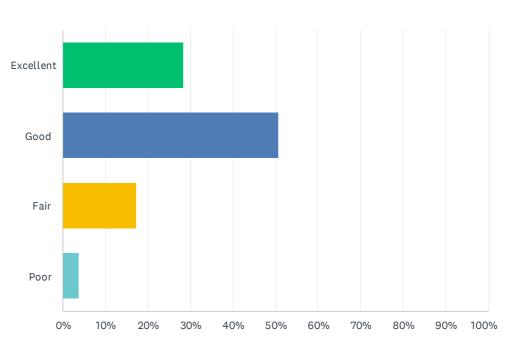
ANSWER CHOICES	RESPONSES	
Excellent	32.87%	117
Good	45.51%	162
Fair	18.54%	66
Poor	3.09%	11
TOTAL		356

Q14 Please add any comments re Pro Shop

Answered: 88 Skipped: 286

Q15 Catering - Quality of Food

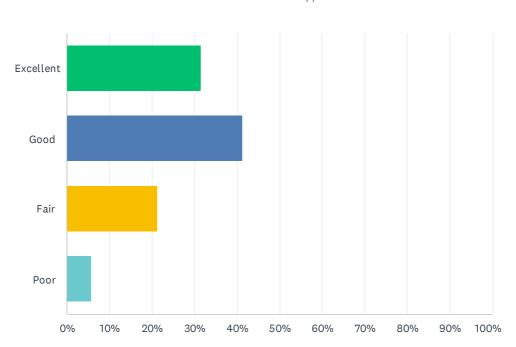




ANSWER CHOICES	RESPONSES	
Excellent	28.34%	104
Good	50.68%	186
Fair	17.17%	63
Poor	3.81%	14
TOTAL		367

Q16 Catering - Value for Money

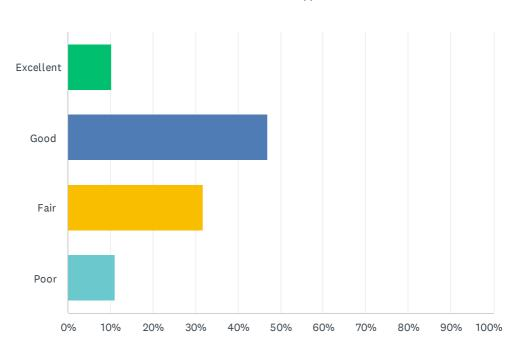




ANSWER CHOICES	RESPONSES	
Excellent	31.61% 116	6
Good	41.42% 152	2
Fair	21.25%	8
Poor	5.72% 22	1
TOTAL	36	7

Q17 Catering - Menu Variety

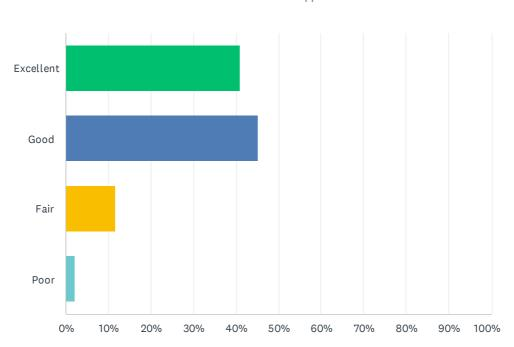
Answered: 364 Skipped: 10



ANSWER CHOICES	RESPONSES	
Excellent	10.16%	37
Good	46.98%	171
Fair	31.87%	116
Poor	10.99%	40
TOTAL		364

Q18 Catering - Quality of Service

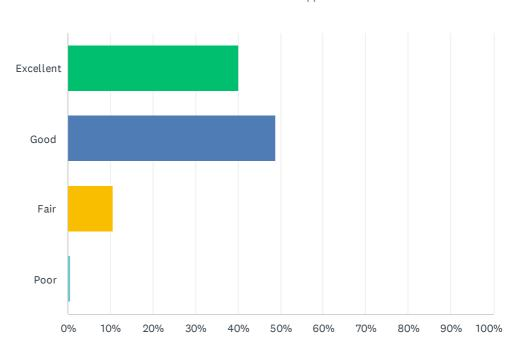




ANSWER CHOICES	RESPONSES	
Excellent	40.87%	150
Good	45.23%	166
Fair	11.72%	43
Poor	2.18%	8
TOTAL		367

Q19 Catering - Cleanliness

Answered: 367 Skipped: 7



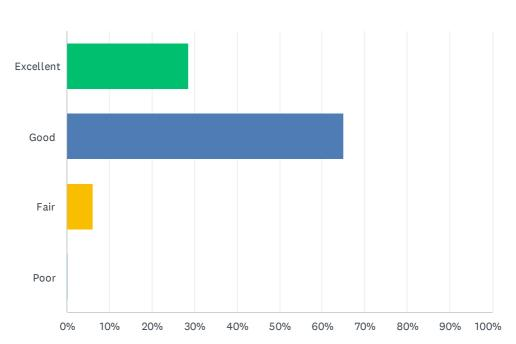
ANSWER CHOICES	RESPONSES	
Excellent	40.05%	147
Good	48.77%	179
Fair	10.63%	39
Poor	0.54%	2
TOTAL		367

Q20 Please add any comments regarding Catering

Answered: 104 Skipped: 270

Q21 Bar - Value for Money

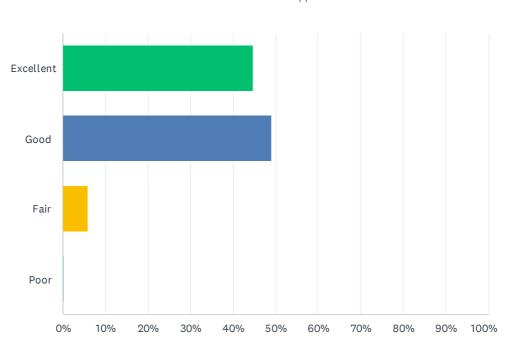
Answered: 358 Skipped: 16



ANSWER CHOICES	RESPONSES	
Excellent	28.49%	102
Good	65.08%	233
Fair	6.15%	22
Poor	0.28%	1
TOTAL		358

Q22 Bar - Quality of Service

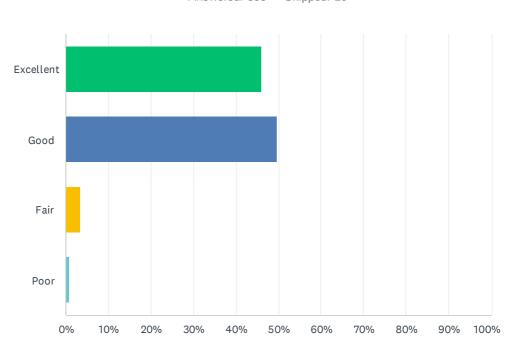




ANSWER CHOICES	RESPONSES	
Excellent	44.82%	160
Good	49.02%	175
Fair	5.88%	21
Poor	0.28%	1
TOTAL		357

Q23 Bar - Cleanliness

Answered: 358 Skipped: 16



ANSWER CHOICES	RESPONSES	
Excellent	46.09%	165
Good	49.72%	178
Fair	3.35%	12
Poor	0.84%	3
TOTAL		358

Q24 Please add any comments re Bar facilities

Answered: 68 Skipped: 306